

Killbros



If you're looking for a dependable, valuable and timesaving addition to your farming operation, look to the Killbros® 1100 family of grain carts. All models feature the quality materials and construction associated with Killbros products for more than 40 years, plus their added features will help you improve your harvest productivity.

Killbros

FEATURES AND BENEFITS

- Hydraulically operated flow-control door with gauge for metering grain also allows for easy topping off of trucks
- The thick, heavy-duty plasma-cut drive assembly features precise auger engagement for extended life. The spring-loaded upper auger ensures proper auger engagement when folding into operation, and the computer-balanced auger flighting

ensures smooth unloading

- 3


 Convenient storage for hydraulic hoses
- Tubular frame construction for added strength and durability
- Direct-mounted auger-fold cylinder provides positive locking control with fewer moving parts. Killbros 1100-series carts feature nickel undercoating and chrome plating on the cylinder for the best protection against weathering
- Lower auger sump placement enables steeper front and rear slopes for complete and easy cleanout



AVAILABLE OPTIONS

- Hydraulic spout directs grain straight down, or outward, for unloading convenience
- Roll-over tarp to protect grain
- UHarvest[™] data system provides full ISO terminal or tablet operation while it tracks, stores and sends detailed harvest information; or choose the basic scale package for accurately storing load weights
- Hydraulic drive kit











- Transport lights and reflective striping for safer road travel
- Viewing windows in front and back offer safer and easier viewing of cart contents



- Clevis or single tang, swivel-style hitch prevents damage to tractor drawbar
- Heavy-duty jack with storage slot while in use
- Standard safety chain for safer transport



 Heavy-duty bolt-on spindles allow for easy addition of scales



Lever-activated cleanout door

OTHER FEATURES

- Shear bolt-protected driveline with extra shear bolts that store along the tongue for minimal downtime
- Nonslip surface on tongue and viewing ladder
- Choose red or green high-quality enamel paint



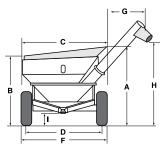


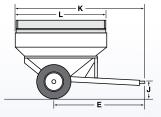


1100-SERIES GRAIN CARTS SPECIFICATIONS

Killbros

Model	1150	1160	1175	1185	1195
Unloading time	300 bu./min	300 bu./min	400 bu./min	400 bu./min.	400 bu./min.
Hitch, standard	Clevis	Single	Single	Single	Single
Approx. empty weight	6,100 lbs.	6,300 lbs.	8,790 lbs.	9,200 lbs.	12,330 lbs.
Est. loaded tongue weight	3,200 lbs.	3,600 lbs.	3,820 lbs.	5,200 lbs.	6,100 lbs.
Auger size	14"	14"	17"	17"	17"
Tires, standard (10-bolt hub)	20.8 x 38 R-1	24.5 x 32 R-3	24.5 x 32 R-3	30.5 x 32 R-3	35.5 x 32 R-3
Spindle diameter*	2-7/8"	3-3/4"	3-3/4"	3-3/4"	3-3/4"
PTO yoke, standard	1-3/8" x 21 spline	1-3/8" x 21 spline	1-3/4" x 20 spline	1-3/4" x 20 spline	1-3/4" x 20 spline
Slopes - front and rear	36°	36°	37°	37°	37°
Slopes - right/left	43.5°/38°	43.5°/38°	42.5°/41°	42.5°/41°	43°/40°
A	11'	11' 6"	12' 4"	12' 8"	12' 6"
В	9' 8"	10' 2"	10' 10"	11' 1"	11' 6"
С	11' 10"	11' 10"	11' 11"	11' 11"	11' 11"
D	10'	10'	10'	10'	11' 4"
E	13' 9"	13' 9"	15' 3"	15' 3"	18' 3"
F	11' 9"	12' 1"	12' 4"	12' 7"	12' 10"
G	7' 3"	7' 3"	7' 6"	7' 6"	7' 11"
H (STD)	13' 2"	13' 2"	14' 5"	14' 7"	14' 7"
H (OPT hydraulic spout)	12' 2"	12' 2"	13' 5"	13' 7"	13' 7"
1	1' 6"	1' 6"	1' 6"	1' 6"	1' 4"
J	1' 8"	1' 8"	1' 8"	1' 8"	1' 4"
K	19' 5"	19' 5"	24' 6"	24' 6"	27' 7"
L	13' 9"	13' 9"	16'	16'	21' 6"





Capacities measured with #2 corn @ 15% moisture (56 lb. test weight)

Grain Cart Loaded Tire P.S.I. Specifications — 3" Penetration Comparative Guide

Tire Sizes		Model Number					
	1150	1160	1175	1185	1195		
480/80x46 Duals	_	_	_	_	17.76		
420/80x46 Duals	_	_	16.12	17.92	-		
520/85x42 Duals	_	_	12.40	12.80	15.43		
20.8x38	-	-	24.80				
1050/50x32	_	_	_	_	16.80		
35.5x32		-		15.36	18.32		
900/60x32	_	_	_	20.81	25.09		
30.5x32	13.62	16.05	20.59	22.89			
24.5x32	16.49	19.29	24.79	27.57	_		
23.1x26	17.20	18-1-19-5		7人位于人会出	4 to 4 to 1 to 1 to 1 to 1		

Stop by your nearest
Killbros dealer to see
how the 1100-series
grain carts can help
make your farming
operation more
efficient. For more
information, and to
find your nearest
Killbros dealer, visit us
at killbrosequip.com.



P.O. Box 357 • Kalida, Ohio 45853 (419) 532-3121 • unverferth.com

1-800-322-6301

www.killbrosequip.com

Please remind all family members and others to use caution and follow recommended safety practices when around all farm equipment. Unverferth Manufacturing Co., Inc., supports the efforts of Farm Safety 4 Just Kids and all other organizations that promote farm safety.

©2013 Unverferth Manufacturing Co., Inc. Printed in U.S.A.

® ™ Trademarks, registered or applied for, of Unverferth Manufacturing Co., Inc., Kalida, OH Additional facilities in California, Georgia, Iowa, Nebraska, North Dakota, Oregon and Canada





1100KB313090M5

^{*} Constructed of special alloy steel